AZUR

Undercounter Refrigerators, Wine Reserves and Beverage Centers







Effective January 1, 2019 (Revised May 1, 2019)

Azure Retail Price Book

P.O. Box 1836 Dundee, FL 33838 Phone: 800-292-8374 • Fax: 800-574-8805 www.pinnacleexpress.com

AZUR 🔁



UNDERCOUNTER REFRIGERATORS

FEATURES

- Field reversible door
- ADA Compliant
- Digital display control
- Blue LED interior lighting
- 4 glass shelves
- Stainless handle on stainless door
- Pre-drilled mounting holes for overlay door
- Auto-defrost

WINE RESERVES



FEATURES

- Field reversible door
- ADA compliant
- Digital display control
- Blue LED interior lighting
- 6 wine racks with wood front
- Stainless handle on stainless trimPre-drilled mounting holes for
- overlay trim
- Auto-defrost

BEVERAGE CENTERS



- FEATURES
- Field reversible door
- ADA Compliant
- Digital display control
- Blue LED interior lighting
- 4 glass shelves
- 2 wine racks with wood front
- Stainless handle on stainless trim
- Pre-drilled mounting holes for overlay
- Auto-defrost

DUAL ZONE BEVERAGE CENTER / WINE RESERVE 🚾

FEATURES

- French door swing
- ADA compliant
- Digital display control
- Blue LED interior lighting
- Stainless Handle
- Auto-defrost
- 3 Glass shelves in beverage center
- 5 Wood wine racks in wine reserve

SPECIFICATIONS

- 15" Capacity = 3 CuFt.
- 80 12oz cans
- 24" Capacity = 5.1 CuFt.
- 154 12oz cans
- Temperature range: 34-43° F
- Adjustable height from 32" 34.5"
- Certifications: ETL, ETL-C, CEC, DOE

SPECIFICATIONS

- 15" Capacity = 3 CuFt.
- 30 wine bottles
- 24" Capacity = 5.1 CuFt.48 wine bottles
- Temperature range: 40-60° F
- Adjustable height from 32" 34.5"
- Certifications: ETL, ETL-C, CEC

SPECIFICATIONS

- 15" Capacity = 3 CuFt.
- 10 wine bottles & 80 12oz cans*
- 24" Capacity = 5.1 CuFt.
- 16 wine bottles & 154 12oz cans*
- Temperature range: 34-43° F
- Adjustable height from 32" 34.5"
- Certifications: ETL, ETL-C, CEC

SPECIFICATIONS

- Beverage Center
 - 2.5 CuFt.
 - Holds up to 58 12oz. cans
 - Temperature Range 36 43°F
- Wine Reserve
 - 2.5 CuFt.
 - Holds up to 20 wine bottles
 - Temperature Range 40 65°F
- Certifications: ETL, ETL-C, CEC

* Capacity listed for can storage is only accurate when wine racks are removed and glass shelves are being used.

PINNACLE 2019 R

2019 Retail Price Book



STOCK ITEMS LISTED IN RED

AZURZ

UNDERCOUNTER REFRIGERATORS

_	 -	-	-	_	
	6			•	
	0				
	101				






A115R-0 A115R-S Model Description A115R-S A115R-0 A124R-S

A124R-S M

млп

MSRP

MODEL	DESC	MODEL	DESCRIPTION		MODEL	DESCR	MODEL	DESCRIPTION
A115R-S	15" Re	A115R-S	15" Refrigerator with Solid Stainless Door	1	AllSR-S	15" Refr	A115R-S	15" Refrigerator with Solid Stainless Door
A115R-0	15" Re	A115R-0	15" Refrigerator with Solid Overlay Door	1	A115R-0	15" Refr	A115R-0	15" Refrigerator with Solid Overlay Door
A124R-S	24" Rt	A124R-5	24" Refrigerator with Solid Stainless Door	1	A124R-5	24" Refi	A124R-S	24" Refrigerator with Solid Stainless Door
A124R-0	24″ R€	A124R-0	24" Refrigerator with Solid Overlay Door	i —	A124R-0	24" Ref	A124R-0	24" Refrigerator with Solid Overlay Door
				1				




MSRP Model Description MAP (Retail) 24" Dual Zone Beverage Center / Wine Reserve with Stainless Trim Glass Door A124DZ-S \$ 1.199 \$ 1.299

2019 Retail Price Book

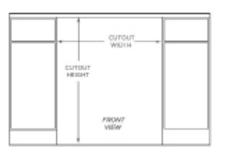


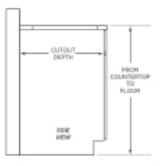
Product Dimensions



Model Size	Height	Width	Depth	Depth w/ Handle
15"	32" - 34 1/2"	14 5/8"	22 1/2"	24"
24"	32" - 34 1/2"	23 1/2"	22 1/2"	24"

Cutout Dimensions for Cabinet





Model Size	Height	Width	Depth	
15"	32 1/8" - 34 5/8"	14 3/4"	22 5/8"	
24"	32 1/8" - 34 5/8"	23 5/8"	22 5/8"	

Electrical Requirements

- This refrigerator must be installed in accordance with National Electric Codes, as well as state, municipal and local codes
- The correct voltage, frequency and amperage must be supplied to the refrigerator from a grounded circuit which is protected by a properly sized circuit breaker or time delay fuse.
- The proper voltage, frequency and amperage ratings are listed on the product rating plate.
- The refrigerator must be properly grounded at all times when electrical power is applied.
- Use the legs of the unit to properly level it in your cabinet.
- Never allow any debris to build up underneath, or in front of the unit, blocking ventilation.

Important Note to Installer: This file is not intended to replace your Owners' Manual which contains specific safety requirements and consumer guidelines. Please refer to your Owners' Manual prior to installing or operating your appliance.



P.O. Box 1836 Dundee, FL 33838 Phone: 800-292-8374 • Fax: 800-574-8805 www.pinnacleexpress.com